

September 20, 2021

DIVISION MEMORANDUM OSDS-ICTU-DM-__415__

PROJECT B.T.S: A BALIK ESKWELA DIGITAL LITERACY STARTER PACK

то

 Assistant Schools Division Superintendent SDO Chiefs, Section/Unit Heads Education Program Supervisors Public Schools District Supervisors School Heads School ICT Coordinators Supreme Student Government and Supreme Pupil Teacher-Advisers All other concerned

1. Attached is the OUA Memo 00-0921-0171 dated September 15, 2021, re: Project B.T.S: A Balik Eskwela Digital Literacy Starter Pack.

2. In relation to this, School Heads through the School ICT Coordinators must check the status of the distribution and activation of Learners Account(GMail/Microsoft 365) in preparation for the **online training on the use of MS 365 accounts of all students and learners on October 1, 2021, 2:00-4:00PM via Microsoft Teams and DepEd Tayo-Youth Formation official Facebook page**. It was emphasized in the said memo that all learners and teachers with internet connectivity are encourage to participate in the said training. For SDO Catanduanes participants, please click **MS Teams Live link** <u>https://bit.ly/BTS_Catanduanes</u> and accomplish the online attendance monitoring (DO) will be shared through the Group Chat and school accounts (Gmail) **on the date of the event**.

3. Further, **School ICT Coordinators** are advised to update the school Google Sheet for Learners and Teachers Account for DO monitoring of active accounts.

4. For queries, Technical Assistance and additional information, please contact the ICT Unit (CP#09291383262) or email at <u>ictunit.ctd@deped.gov.ph</u>.

5. For information, guidance and compliance.

SUSAN S. COLLANO Asst. Schools Division Superintendent OIC-Office of the Schools Division Superintendent



San Roque, Virac, Catanduanes
 52 – 8114063
 <u>catanduanes@deped.gov.ph
 www.depedrovcatanduanes.com</u>
 DepEd Tayo – Region V - Catanduanes





Republika ng Pilipinas

Kagawaran ng Edukaspon

Tanggapan ng Pangalawang Kalihim

OUA MEMO 00-0921-0171 MEMORANDUM 15 September 2021

For:	Regional Directors and Minister
	BARMM Education Minister
	Schools Division Superintendents
	Regional and Division Youth Formation Coordinators
	School Heads
	Supreme Student Government and Supreme Pupil
	Government Teacher-Advisers
	All Others Concerned

Subject: **PROJECT B.T.S: A BALIK ESKWELA DIGITAL LITERACY** STARTER PACK

The Office of the Undersecretary for Administration (OUA), through the Bureau of Learner Support Services-Youth Formation Division (BLSS-YFD), in cooperation with the Information and Communications Technology Service (ICTS) and Microsoft Philippines, will be holding **an online training on the use of Office 365 accounts of all students and teachers**.

This is through **Project B.T.S: A Balik Eskwela Digital Literacy Starter Pack on Friday, 01 October 2021**, 2:00-4:00 p.m. via Microsoft **Teams** and **DepEd Tayo-Youth Formation** official Facebook page.

In this light, the OUA hereby requests all Regional Directors and Schools Division Superintendents, through their respective Information Technology Officers (ITOs) and Youth Formation Coordinators (YFCs), to ensure that all learners and teachers with internet connectivity will participate in the training.

Furthermore, there will be two (2) coordination meetings to be conducted on **Friday**, **17 September 2021** via **Microsoft Teams**. Please refer to the schedule below for your reference:

Schedule	Participants	Microsoft Teams Meeting Link
9:00 a.m11:00 a.m.	Information Technology Officers (ITOs)	https://bit.ly/3nylRR1
2:00 p.m4:00 p.m.	Youth Formation Coordinators (YFCs)	https://bit.ly/3z6d9fu



/ideos and Magazines of Major Programs



Office of the Undersecretary for Administration (OUA)

[Administrative Service (AS), Information and Communications Technology Service (ICTS), Disaster Risk Reduction and Management Service (DRRMS), Bureau of Learner Support Services (BLSS), Baguio Teachers Camp (BTC), Central Security & Safety Office (CSSO)]

Department of Education, Central Office, Meralco Avenue, Pasig City Rm 519, Mabini Bldg; Mobile: +639260320762; Tel: (+632) 86337203, (+632) 86376207 Email: <u>usec.admin@deped.gov.ph</u>; Facebook/Twitter @depedtayo

EM 742

13706- RM-DO

All regional and division Information Officers are hereby requested to share the live event on their regional and division Facebook pages. School heads, teachers and students in elementary and high school shall preregister at <u>www.blssyfd.weebly.com</u> on or before 30 September 2021. For more details about the event, please refer to the Execution Manual attached below.

For questions or concerns, please contact Adolf P. Aguilar, YFD Chief, through cellphone number 09759336317 or email at <u>blss.yfd@deped.gov.ph</u>.

For your information and widest dissemination.









EXECUTION MANUAL

Project B.T.S: A Balik Eskwela Digital Literacy Starter Pack (In partnership with the Youth Formation Division)

ACTIVITY

This activity aims to support K12 learners, teachers and parents during the opening of the classes by helping them maximize the full benefits of Microsoft O365 for virtual classes. This event will also serve as a venue to launch the joint programs of Microsoft and YFD that aim to complement the following learning areas and skills needed by our youth today: Societal engagement, technical skills, social skills, creativity and innovation skills, affective skills and self-mastery skills.

TARGET DATE: 01 October 2021

OBJECTIVES:

- a. Support YFD in the implementation of its initiatives across the region by equipping learners and teachers with the right digital tools and skilling program.
- b. Activate all DepEd 0365 learner and teacher accounts.
- c. Introduce teams as the primary tool for the delivery of virtual lectures.
- d. Introduce Microsoft-YFD programs to empower learners:
 - Microsoft Youth Ambassadors Program
 - Digital Literacy Certification for learners

SETUP

- a. Hosted in Teams as a Live Event by YFD and the DepEd field offices.
- b. Event to be mounted by YFD and co-facilitated with Microsoft Philippines.
- c. To be streamed live on DepEd's YFD social media page to reach learners with no 0365 accounts yet.

EVENT FLOW

Time	Activity	Proponents
1:30 - 2:00	Admission of participants in MS Teams	YFD and Microsoft
2:00 - 2:15	 Opening ceremony Message from the OUA (10 mins) Message from ICTS (5 mins) 	Usec. Alain Del B. Pascua, Undersecretary forAdministration Dir. Abram Abanil, ICTS Director

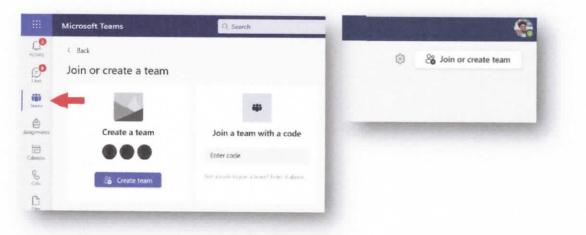
2:15 - 3:15	 Overview of 0365, its benefits and how to get it. Microsoft Teams and how it can help them in their virtual classes How to activate the learner account (and other important instructions) *Note: This is not a deep-dive technical discussion. 	Kristian Catahan Customer Success Manager, Microsoft Philippines
3:15 - 3:20	Raffle winners - Batch 1 of 2	Host
3:20 - 3:40	 Introduction of Microsoft-YFD programs: Microsoft Youth Ambassadors Program Digital Literacy Certification for Learners 	Microsoft Philippines and YFD
3:40 - 3:45	Message from Microsoft	Joanna Rodriguez Public Sector Lead, Microsoft Philippines
3:45 - 3:55	Final message from YFD Calls-to-action for participants	Adolf Aguilar, Division Chief for YFD
3:55 - 4:00	Raffle winners - Batch 2 of 2 End of Event	Host



Appendix A – Creation of Teams for the School and Its Learners (To be communicated to School ICT coordinators)

STEP 1: Mag log-in sa teams.microsoft.com.

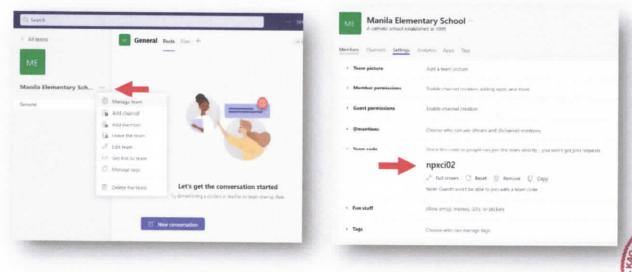
STEP 2: Pumunta sa "Teams." I-click ang "join or create Team" at "Create Team."



STEP 3: Piliin ang team type "Other" at lagyan ng wastong detalye ang iyong Team bago i-confirm.

Class	Professional Learning Community (PLC)	Staff	Other Mode weeks growing after sched	Educators or students can create teams to work together on any shared go Team ranse Manila Elementary School Description	al, project, or activity.
			Cancel	A cartolic school established in 1995 Vreacy	
			Contraction of the local division of the loc	Public - Anyone in your organization can join	~

STEP 4: I-click ang "..." at ang "Manage team." Pumunta sa settings at sa "Team code" upang makuha ang join code. Ibahagi ang Team code na ito sa ating mag-aaral upang makasali.





Appendix B - 0365 Activation Instructions (To be communicated to learners, parents / guardians)

STEP 1: Hintayin na ibigay ng inyong paaralan ang iyong Microsoft 365 account. Sa iyong pagtanggap, pumunta sa office.com at mag log-in gamit ang inyong username at password.


Microsoft	DepED
iign in	← eldonr@m365edu159255.onmicrosoft.com
IdonR@M365EDU159255.OnMicrosoft.com	Enter password
lo account? Create one	
erri access your account!	Forget my parameted
Neut	Sign as
Sign-in options	Sama-sama sa pagSULONG ng EDUKALIDAD

STEP 2: Palitan ang iyong temporary password at i-confirm ito.

STEP 3: I-rehistro ang iyong mobile number o personal na email address. Maari rin tayong maglagay ng Security Questions. I-confirm at maaari nang gamitin ang iyong account.

on't lose access to your account!
make sure you can reast your bestword, we need to collect some who so we can verify who your and. We won't use this to spain you - just to keep your account r wer You'll need to set up at west 1 of the options below.
Authentication Phone is not configured. Set it verticer
Authentications Ernell is not configured. Set it up now
Security Questions are not configured. Set them up now
tencel cancel

STEP 4: Maaari na natin makuha ang Microsoft 365 apps tulad ng Word, Excel, PowerPoint at Teams gamit ang iyong account! Pumunta sa office.com at i-click ang "Install Office" upang simulan ang pag-download.



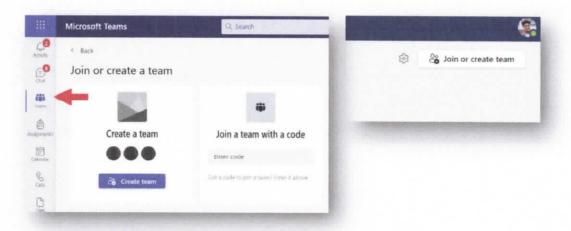


Appendix C – Joining Their School's Team (To be communicated to learners, parents / guardians)

STEP 1: Mag log-in sa teams.microsoft.com.

A. S. 1. 1

STEP 2: Pumunta sa "Teams" at i-click ang "join or create Team."



STEP 3: llagay ang join code na ibinigay ng paaralan upang makasali.

	(ě)
Join a t	eam with a cod
ABCD123	
	Join team





